

## **Benefits**

- 1.MH/HPS/HID/MHL/CFL lamp retrofit
- 2. Screw Base Direct Install by bypass ballast
- 3.100% Pure Aluminum Fins Heat Sink
- 4. Universal Base E26/E27/E39/E40
- 5.ETL CETL SAATUV CE ROHS listed







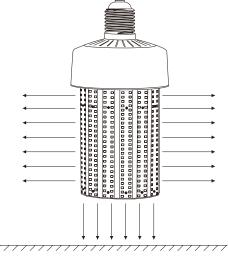












**BB-HJD-XXX** 

### **Features**

- 1. Beam angle: 360 degrees.
- 2. Aluminum fins heat sinks and active air exchanging cooling system in order to speed up heat dissipation.
- 3. It's major to replace the CFL/MH/HID/HPS.
- 4. Green, energy saving, long and reliable life of 50,000 hours.
- 5. No RF interference, No IR/UV radiation, no mercury pollution.
- 6. Wide colour availability in degrees Kelvin(K),2700-6700K.
- 7. Streamline exterior design, beautiful appearance.
- 8. Environment friendly ,energy saving (70~80%).
- Special circuit design, each LED work separately, avoiding the single broken LED influence problem.







## Application

- 1. Sports Light/Post Top Light.
- 2. Flood Light/Pole Light.
- 3. High/Low Bay Light
- 4. Roadway Light/Street Light/Billboard Light.
- 5. Other applicationoadway.



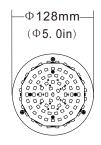




# **SPECIFICATIONS**

Power	100W	120W	150W
Model	BB-HJD-100W	BB-HJD-120W	BB-HJD-150W
Luminous Flux	12000lm	14400lm	18000lm
Replacement	HPS 300W	HPS 350W	HPS 400W
Light Source	SMD LED		
Luminous Efficacy	>120lm/w		
Operation Temp.	-40 to +45℃		
ССТ	2700K SW / 3000K WW / 4100K NW / 5000K DW / 5700K CW		
CRI	85		
Life Span	50,000 hours at 25℃		
Voltage	100-277VAC/50-60HZ 200-480VAC available		
Driver	Internal Power Supply		
Dimming	NO		
Beam Angle	360°		
Lamp Base	E26/E27/E39/E40		
PF	>0.95		

# **DIMENSIONAL DRAWING**



100W-150W



BB-HJD-100W

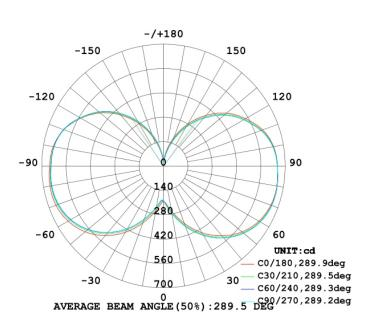


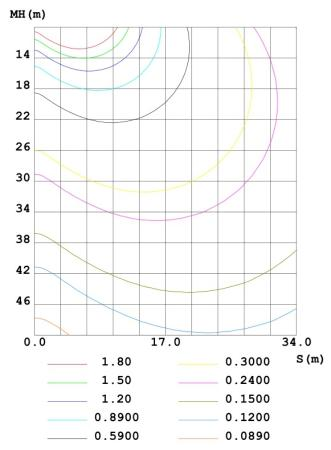
BB-HJD-120W



**BB-HJD-150W** 

## **LUMINOUS INTENSITY DISTRIBUTION**





### **PROJECTS**

By using our 100W LED Corn Bulb to replace 300W Metal Halide bulb for garden hall path lighting fixtures, the customer is now able to save a lot per month from his electric bill.



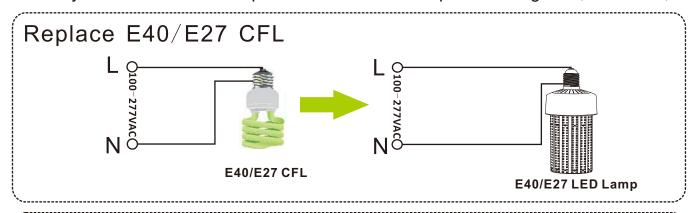


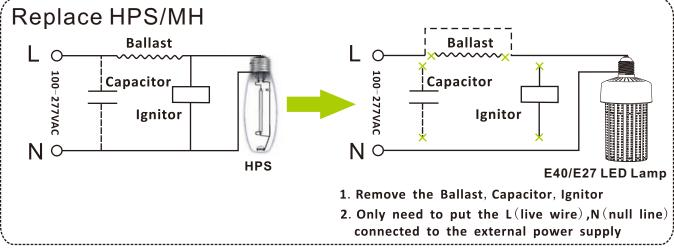
- Don't take the LED lamp apart.
- The LED lamp must work under the right voltage according to the specification.
- Must remove the Ballast, Capacitor, Ignitor before installing our LED Light.



### **INSTALLATION**

Normally. The traditional lamp has the ballast or capacitor or ignitor, like HPS,MH.





When LED Corn Light installed in enclosed fixture, please make sure fixture diameter enough big for heat dissipation.





#### **Smart Technology Systems (PVT) LTD.**

Office # 508, 5th Floor, Park Avenue Building, Plot No. 24-A, P.E.C.H.S., Block 6, Shahrah-e-Faisal, Karachi-75350, Pakistan.

Phone: +92 (0) 21-3437001-02

Fax: +92 (0) 21-34327002

Email: shahid.ahmed@smarttechnologysystems.com

Web Site: www.smarttechnologysystems.com